



### This is the Atlas Copco Group



Customers in more than **180** countries



**43 000** employees in **70** countries



Established in **1873** Stockholm, Sweden



Turnover of 111 BSEK/ 11 BEUR



Operating margin of **21.2%** 



### Customers in all industries















#### A decentralized Group

#### **BOARD OF DIRECTORS**

#### **PRESIDENT AND CEO**

#### **GROUP MANAGEMENT**



#### COMPRESSOR TECHNIQUE

- Compressor Technique Service
- Industrial Air
- Oil-free Air
- Professional Air
- Gas and Process
- Medical Gas Solutions
- Airtec



#### VACUUM TECHNIQUE

- Vacuum Technique Service
- Semiconductor Service
- Semiconductor
- Semiconductor Chamber Solutions
- Scientific Vacuum
- Industrial Vacuum



# INDUSTRIAL TECHNIQUE

- Industrial Technique Service
- MVI Tools and Assembly Systems
- General Industry Tools and Assembly Systems
- Chicago Pneumatic Tools
- Industrial Assembly Solutions
- Machine Vision Solutions



# POWER TECHNIQUE

- Power Technique Service
- Specialty Rental
- Portable Air
- Power and Flow

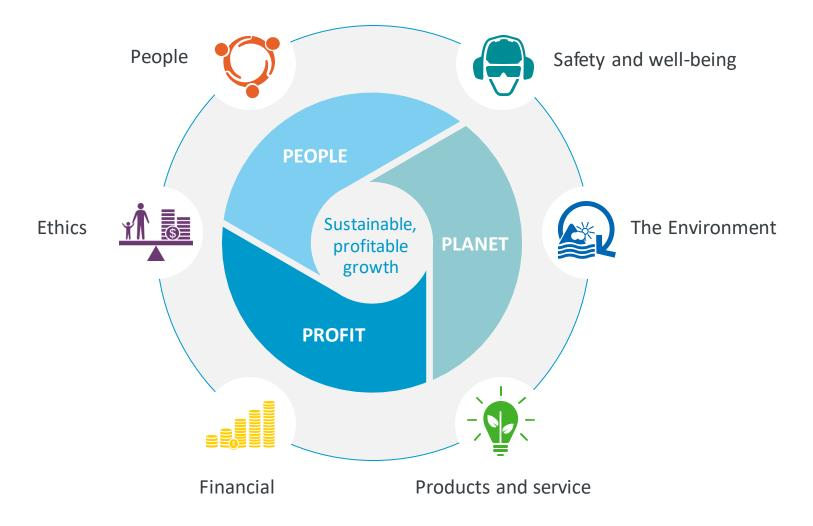


### Our purpose





### How we deliver lasting value





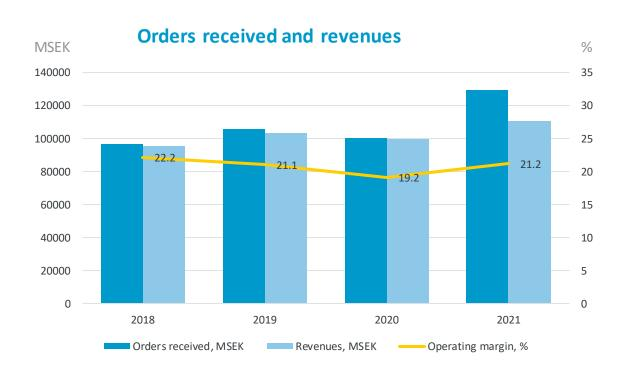
Our science-based targets Target 2 Target 1 To limit global To keep global temperature rise to temperature rise well maximum 1.5°C below 2°C we will reduce emissions in scope 1 and 2 with we will reduce emissions in scope 3 with 46% by 2030 28% by 2030 (Baseline: 2019) Scope 1 Scope 2 Indirect Direct Scope 3 Scope 3 Indirect Indirect Purchased goods Transportation and services Company and facilities distribution Purchased Leased Investments electricity, steam, assets heating and cooling \* Capital for own use Employee Processing of Company communiting sold products Franchises 意 Fuel and energy related activities **Business** Use of sold Leased products Transportation and distribution End-of-Life treatment of sold products Downstream activities including products in use **Upstream activities including suppliers Atlas Copco Group** CO<sub>2</sub> impact in the value chain

#### The Atlas Copco Group in 2021

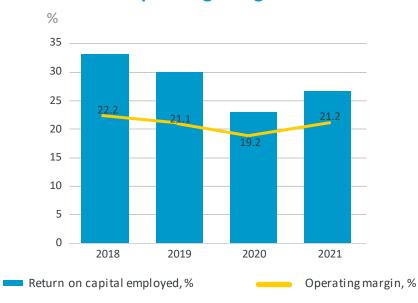
Revenues
111 BSEK / 11 BEUR

Operating margin **21.2%** 

Return on capital employed **27%** 

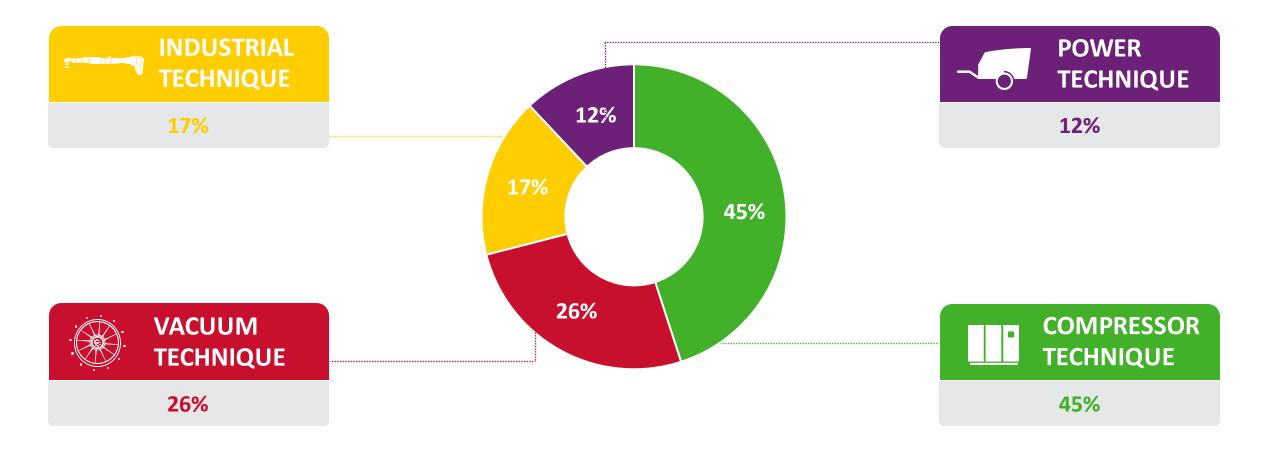


## Return on capital employed and operating margin





### Revenues per business area



<sup>\*</sup>Figures show percent of revenues 12 months ending Dec 31, 2021.





#### **COMPRESSOR TECHNIQUE**

Revenues 2021

MSEK 49 657 / MEUR 4 892

Share of revenue **45%** 



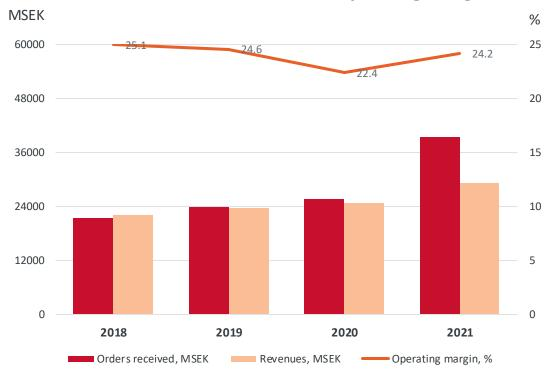




Revenues 2021

MSEK 29 219 / MEUR 2 879

Share of revenue **26%** 





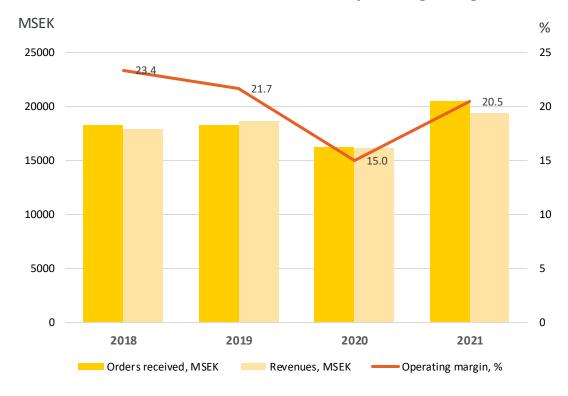


#### INDUSTRIAL TECHNIQUE

Revenues 2021

### MSEK 19 421 / MEUR 1 913

Share of revenue 17%



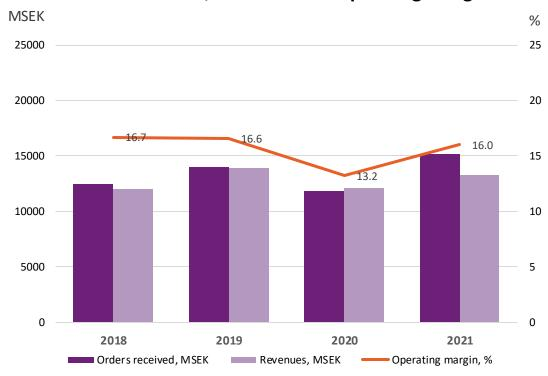




Revenues 2021

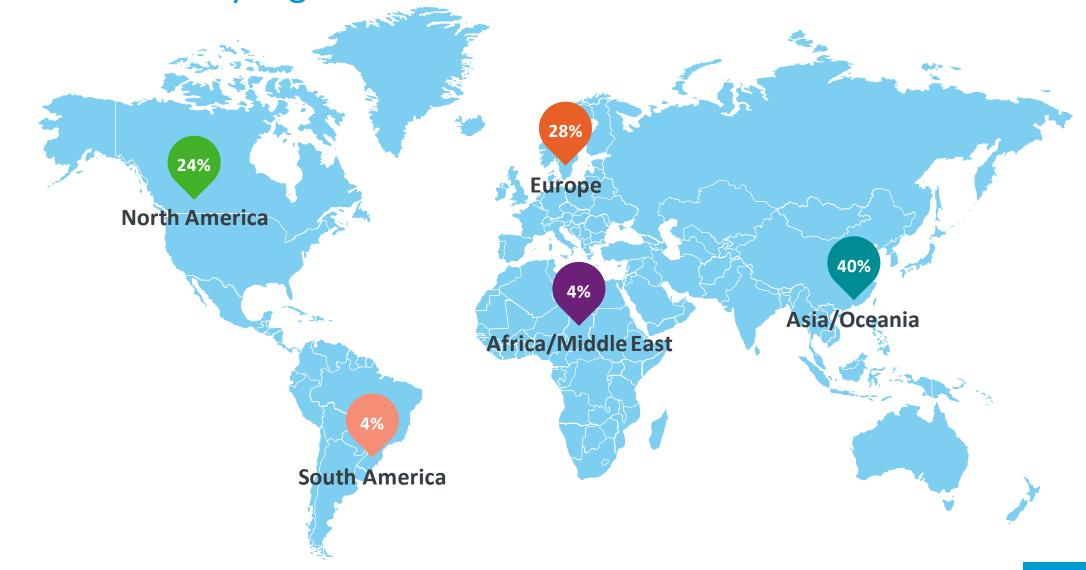
MSEK 13 234 / MEUR 1 304

Share of revenue **12%** 





### Orders received by region





### A very global presence





### A portfolio of strong brands



















































































































# Atlas Copco

