Q1 results 2024

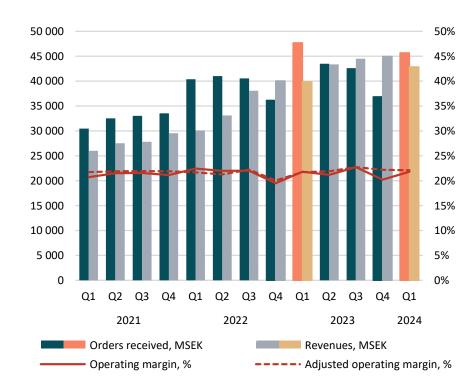
April 24, 2024





Q1 in brief

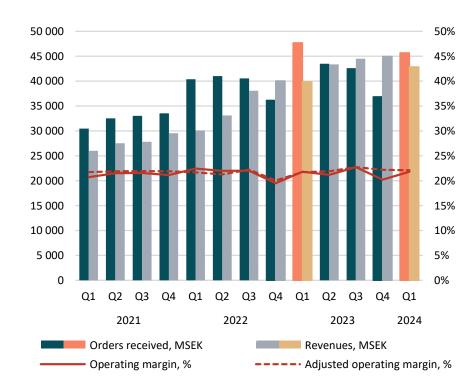
- Solid order intake
 - Industrial compressor orders basically flat
 - Vacuum equipment down due to industrial and scientific vacuum
 - Slight growth for industrial assembly and vision solutions
 - Power and flow equipment orders down from last year's very high level
 - Continued growth for service in all business areas
- Sequential order growth
- Solid revenues, operating profit, and healthy cash flow





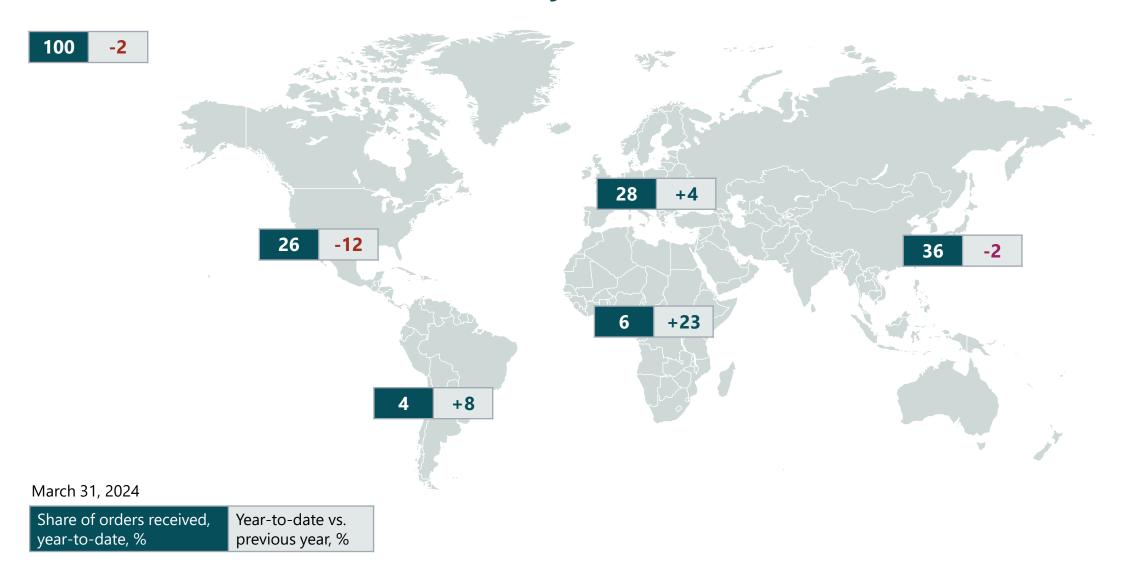
Q1 financials

- Orders received were MSEK 45 656 (47 707), organic decline of 4%
- Revenues were MSEK 42 875 (39 861), organic increase of 7%
- Operating profit reached MSEK 9 345 (8 699), margin at 21.8% (21.8)
 - Adjusted operating profit at MSEK 9 486 (8 663), margin at 22.1% (21.7)
- Profit for the period was 7 175 (6 528)
- Basic earnings per share were SEK 1.47 (1.34)
- Operating cash flow at MSEK 6 660 (4 948)
- Return on capital employed was 30% (29)





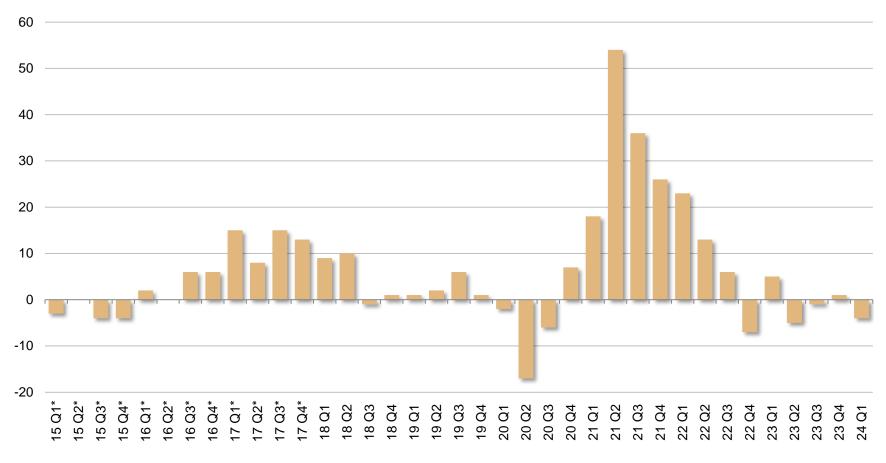
Orders received – local currency





Order growth per quarter

Organic growth, %



^{*2015-2017} excluding Mining and Rock Excavation Technique business area (now part of Epiroc AB).



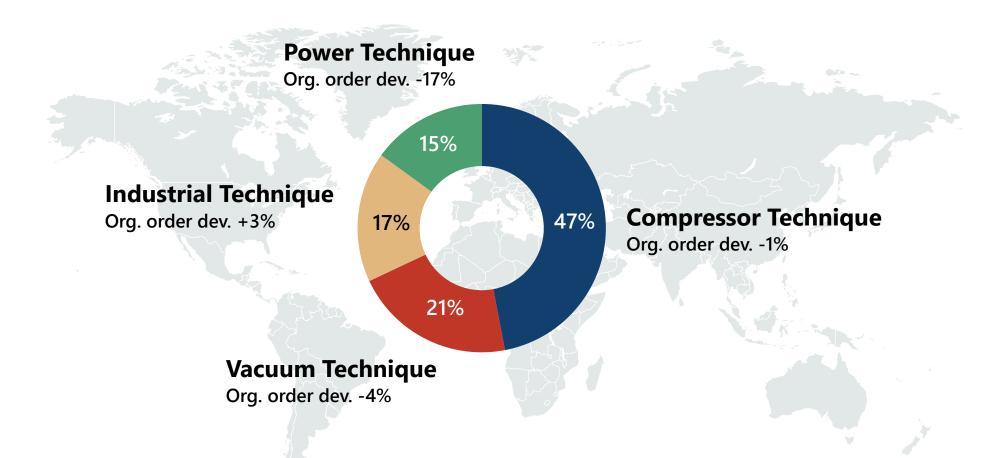
Sales bridge

	January-March			
MSEK	Orders received	Revenues		
2023	47 707	39 861		
Structural change, %	+2	+3		
Currency, %	-2	-2		
Organic*, %	-4	+7		
Total, %	-4	+8		
2024	45 656	42 875		

^{*}Volume, price and mix.



Orders received per business area and organic order growth



^{*} Share of Group orders received 12 months ending March 2024. 3-month organic order development compared to previous year.



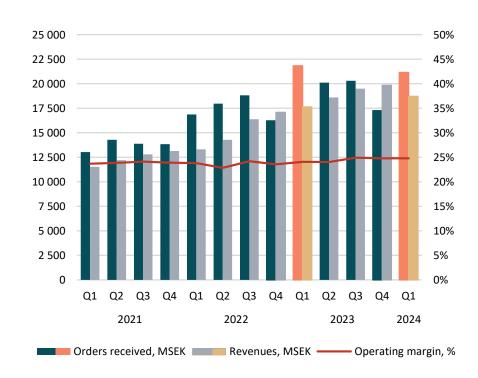
Compressor Technique

- Orders down 1% organically
 - Industrial compressors largely unchanged
 - Gas & process compressors down from last year's exceptionally high level
 - Continued solid growth for service
- Revenues increased 8% organically
- Operating profit margin at 24.8% (24.1)
 - Driven by increased organic revenues
 - Negative currency effect
- ROCE at 84% (82)



Innovation:

Dual-speed oil-injected rotary screw compressor, the GA 11-30 FLX, can provide up to 20% energy savings, with an option for over-the-air upgrade to total variable speed capabilities for additional energy efficiency.





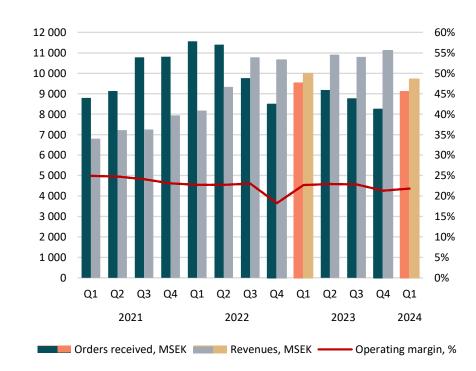
Vacuum Technique

- Organic order decline of 4%
 - Driven by weaker demand for industrial and scientific vacuum equipment
 - Slight growth for semi equipment
 - Continued growth for service
- Revenues down 3% organically
- Operating profit margin at 21.8% (22.7)
 - Negatively affected by lower revenue volumes, sales mix, and dilution from acquisitions
 - Positive effect from currency
- ROCE at 22% (24)



Innovation:

The new chiller, Polycold MC2200, for industrial applications, offers high productivity, fast cooldown cycles, and up to 20% improved power efficiency compared to previous models.





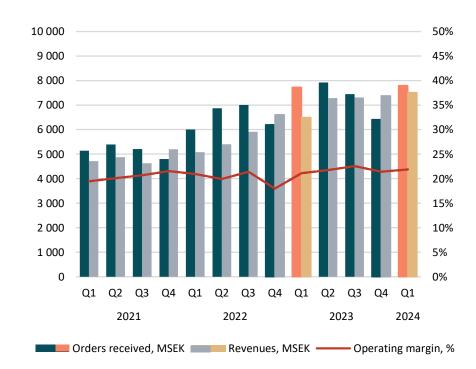
Industrial Technique

- Orders growth, up 3% organically
 - Automotive equipment orders flat
 - Growth for equipment to the general industry
 - Continued solid growth for service
- Record revenues, 19% organic increase
- Operating profit, margin at 21.9% (21.1)
 - Supported by increased revenue volumes
- ROCE at 22% (18)



Innovation:

A new error-proofing solution for assembly processes, the Atlas Copco Avantguard, targeting automotive, off-highway, and energy customers. It manages factory workflows, reduces errors, and increases the quality of customers' production.





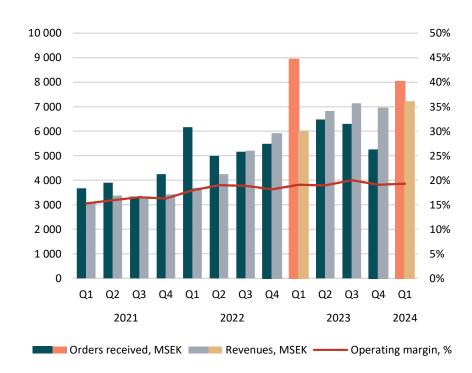
Power Technique

- Organic order decline of 17%
 - Lower equipment demand compared to last year's high level
 - Growth for specialty rental further supported by acquisitions
 - Solid growth for service
- Revenue increase of 9% organically
- Operating profit margin at 19.3% (19.1)
 - Supported by increased organic revenues
 - Small positive effect from currency
 - Negative effect from acquisitions
- ROCE at 21% (24)



Innovation:

A new portable compressor, The CPS 1600-150, primarily for the North American market, with a compact, lightweight, and robust design, offers high fuel efficiency compared to similar products.



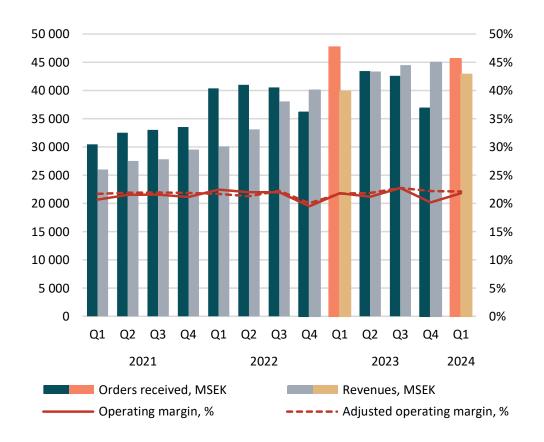


Group total

January – March 2024 vs. 2023

	January-March		
MSEK	2024	2023	
Orders received	45 656	47 707	
Revenues	42 875	39 861	
EBITA*	9 905	9 211	
– as a percentage of revenues	23.1	23.1	
Operating profit	9 345	8 699	
– as a percentage of revenues	21.8	21.8	
Net financial items	16	-44	
Profit before tax	9 361	8 655	
– as a percentage of revenues	21.8	21.7	
Income tax expense	-2 186	-2 127	
– as a percentage of profit before tax	23.4%	24.6%	
Profit for the period	7 175	6 528	
Basic earnings per share, SEK	1.47	1.34	
Return on capital employed, %	30	29	
Return on capital equity, %	31	32	

^{*}Operating profit excluding amortization of intangibles related to acquisitions.





Profit bridge

January – March 2024 vs. 2023

		Volume, price,			Items affecting	Share-based	
MSEK	Q1 2024	mix and other	Currency	Acquisitions	comparability	LTI* programs	Q1 2023
Atlas Copco Group							
Revenues	42 875	2 799	-755	970	-	-	39 861
Operating profit	9 345	888	-120	55	0	-177	8 699
-	21.8%						21.8%

^{*}LTI= Long term incentive



Profit bridge – by business area

January – March 2024 vs. 2023

		Volume, price,			Items affecting	
MSEK	Q1 2024	mix and other	Currency	Acquisitions	comparability	Q1 2023
Compressor Technique						
Revenues	18 710	1 383	-395	90		17 632
Operating profit	4 642	592	-180	-15	0	4 245
	24.8%					24.1%
Vacuum Technique						
Revenues	9 719	-240	-200	170		9 989
Operating profit	2 119	-249	95	5	0	2 268
	21.8%					22.7%
Industrial Technique						
Revenues	7 514	1 127	-105	0		6 492
Operating profit	1 649	318	-30	-10	0	1 371
	21.9%					21.1%
Power Technique						
Revenues	7 202	556	-60	710		5 996
Operating profit	1 393	168	5	75	0	1 145
	19.3%					19.1%



Balance sheet

MSEK	Mar. 31 2024	Mar. 31 2023	Dec. 31 2023
Intangible assets	72 487	67 283	67 501
Rental equipment	4 829	2 805	4 345
Other property, plant and equipment	15 869	13 319	14 358
Right-of-use assets	6 156	5 490	5 763
Other non-current assets	4 744	4 643	4 510
Inventories	31 065	29 819	29 283
Receivables	47 411	41 925	45 072
Current financial assets	394	763	965
Cash and cash equivalents	16 014	9 882	10 887
Assets classified as held for sale	-	1	-
TOTAL ASSETS	198 969	175 930	182 684
Total equity	104 544	85 968	91 500
Interest-bearing liabilities	37 218	34 769	35 293
Non-interest-bearing liabilities	57 207	55 193	55 891
TOTAL EQUITY AND LIABILITIES	198 969	175 930	182 684



Cash flow

	January-March		
MSEK	2024	2023	
Operating cash surplus	11 685	10 690	
of which depreciation added back	2 074	1 778	
Net financial items	-354	-351	
Taxes paid	-1 781	-1 625	
Pension funding	-104	-142	
Change in working capital	-1 334	-2 212	
Increase in rental equipment, net	-546	-298	
Cash flow from operating activities	7 566	6 062	
Investments of property, plant & eq., net	-858	-983	
Other investments, net	-349	-370	
Cash flow from investments	-1 207	-1 353	
Adjustment, currency hedges of loans	301	239	
Operating cash flow	6 660	4 948	
Company acquisitions/divestments	-2 196	-564	



Near-term outlook

Atlas Copco Group expects that the customer activity level will remain at the current level.



Atlas Copco | Technology that transforms the future

"Some statements in this report are forward-looking, and the actual outcome could be materially different. In addition to the factors explicitly discussed, other factors could have a material effect on the actual outcome. Such factors include, but are not limited to, general business conditions, fluctuations in exchange rates and interest rates, political developments, the impact of competing products and their pricing, product development, commercialization and technological difficulties, interruptions in supply, and major customer credit losses."