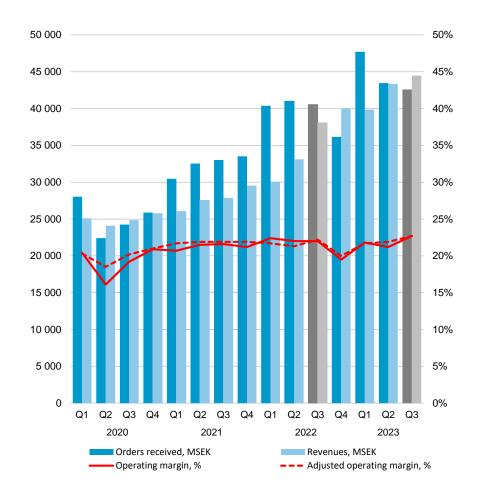


Q3 in brief

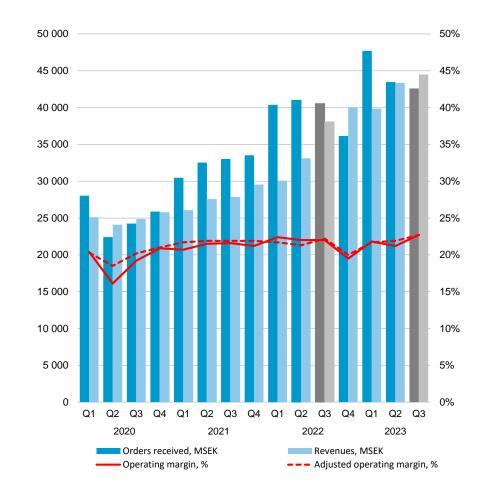
- Solid order intake on a high level
 - Growth for large industrial compressors
 - Smaller industrial, and gas & process compressors flat
 - Vacuum equipment markedly down
 - Industrial assembly and vision solutions basically unchanged
 - Growth for power and flow equipment
 - Continued growth for service in all business areas
 - Growth in all regions except North America
 - Sequentially, order volumes somewhat down
- Record revenues and operating profit





Q3 financials

- Orders received were MSEK 42 606 (40 555), organic decline of 1%
- Revenues were MSEK 44 485 (38 074), organic growth of 10%
- Operating profit was MSEK 10 117 (8 378), margin at 22.7% (22.0)
 - Adjusted operating profit at MSEK 10 110 (8 469), margin at 22.7% (22.2)
- Profit for the period was 7 803 (6 536)
- Basic earnings per share were SEK 1.60 (1.34)
- Operating cash flow at MSEK 6 581 (5 705)
- Return on capital employed was 30% (29)





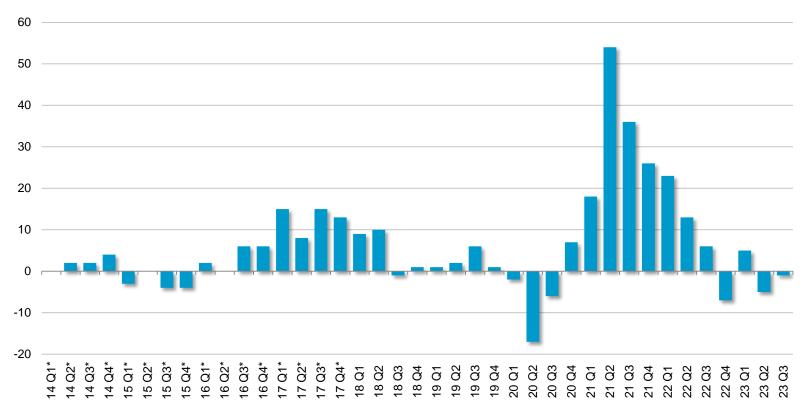
Orders received – local currency





Order growth per quarter

Organic growth, %



*2014-2017 excluding Mining and Rock Excavation Technique business area (now part of Epiroc AB).



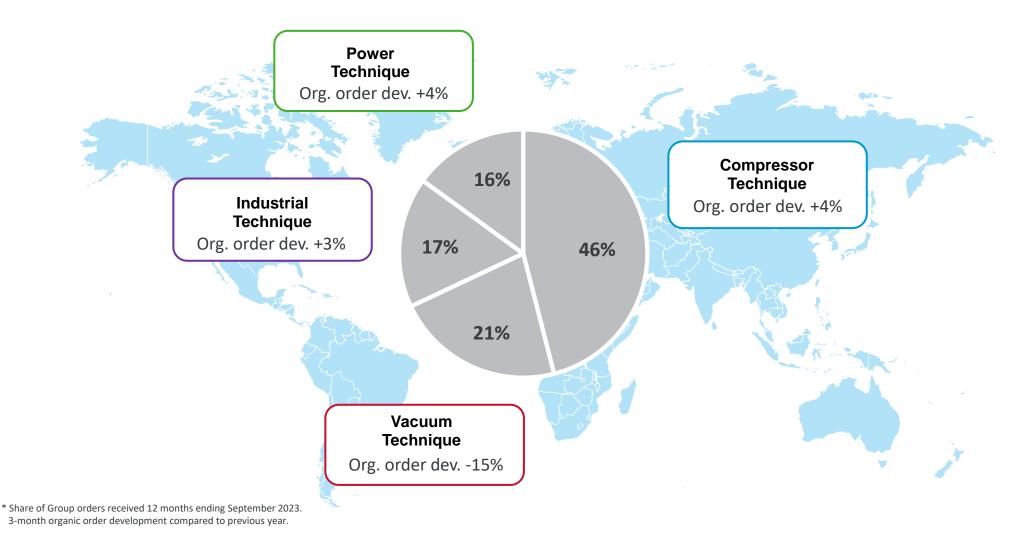
Sales bridge

	July - September		January -	September
	Orders		Orders	
MSEK	received	Revenues	received	Revenues
2022	40 555	38 074	121 944	101 271
Structural change, %	+4	+4	+5	+5
Currency, %	+2	+3	+5	+6
Organic*, %	-1	+10	+0	+15
Total, %	+5	+17	+10	+26
2023	42 606	44 485	133 784	127 710

^{*}Volume, price and mix.



Orders by business area and organic order development*





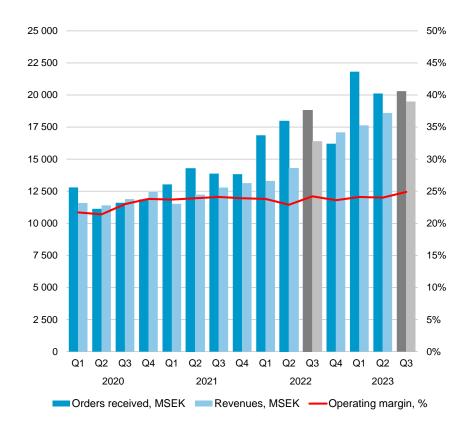
Compressor Technique

- Continued high order intake, organic growth of 4%
 - Growth for large-sized industrial compressors
 - Smaller industrial, and gas & process compressors flat
 - Solid growth for service
- Record revenues, 14% organic increase
- Record operating profit, margin at 24.9% (24.2)
 - Driven by increased organic revenues
 - Negative effect from currency, sales mix and acquisitions
- ROCE at 82% (83)



Innovation:

A new turboexpander for hydrogen liquefaction, the H2ECM, handles extremely low temperatures and maximizes refrigeration.





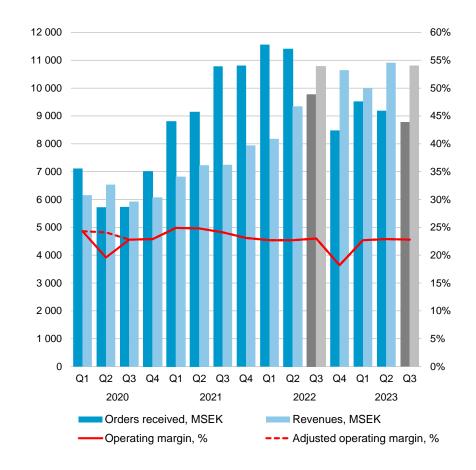
Vacuum Technique

- Continued weakened demand, organic order decline of 15%
 - Semi equipment clearly down
 - Lower demand for industrial and scientific vacuum equipment
 - Growth for service
- Revenues down 4% organically
- Operating profit margin at 22.8% (23.0)
 - Slight positive currency effect
 - Dilution from acquisitions
- ROCE at 22% (25)



Innovation

A new turbomolecular pump for the flat panel display industry, the Edwards STP-iXA4507, offers safe management of high flows of process gas in a small format.





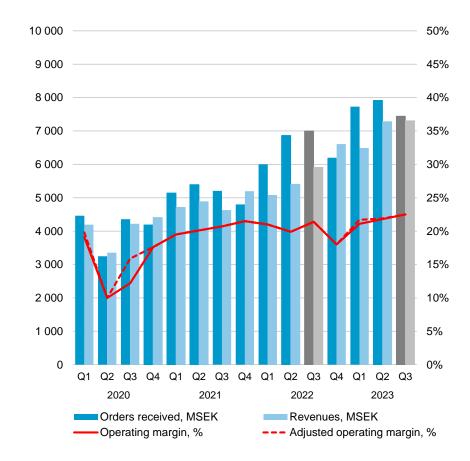
Industrial Technique

- Orders remained on a high level, organic growth of 3%
 - Automotive equipment orders unchanged on a high level
 - Increased equipment demand from general industry
 - Continued solid growth for service
- Strong revenues, 19% organic increase
- Record operating profit, margin at 22.5% (21.4)
 - Driven by increased revenue volumes
 - Negative currency effect
- ROCE at 20% (18)



Innovation:

A new range of hydraulic wrenches, the Atlas Copco TorcFLex, enables the opening and closing of critical bolted flanges during maintenance and construction work for wind turbine, gas, and general energy customers.





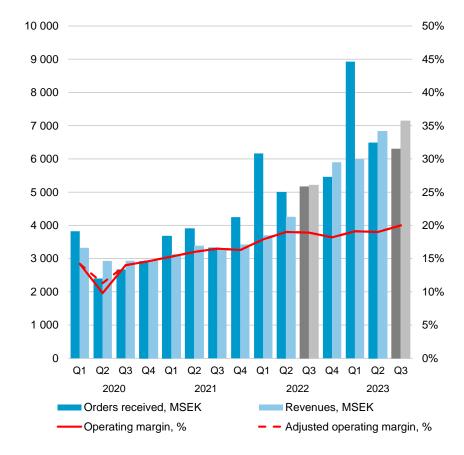
Power Technique

- Strong orders, organic growth of 4%
 - Solid growth for equipment driven by acquisitions
 - Solid growth for specialty rental and continued growth for service
- Record revenues, 18% organic increase
- Record operating profit, margin at 20.0% (18.9)
 - Supported by increased organic revenues
 - Negative currency effect
- ROCE at 22% (27)



Innovation:

A new range of portable compressors for geothermal- and foundation drilling, the X-AIR+ 750-25, 1200-40, offers 10% more efficiency and better fuel economy than previous models.



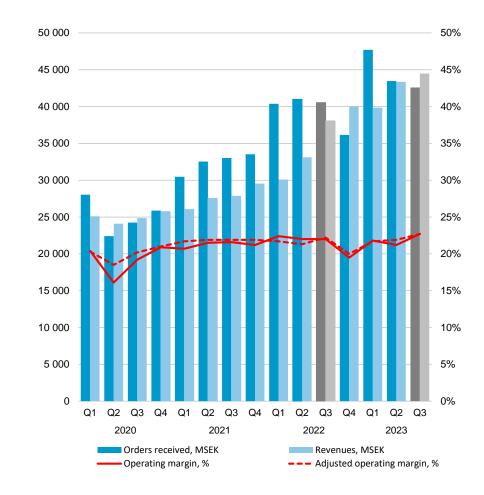


Group total

July – September 2023 vs. 2022

	July - Se _l	otember	
MSEK	2023	2022	
Orders received	42 606	40 555	5%
Revenues	44 485	38 074	17%
EBITA*	10 671	8 844	21%
– as a percentage of revenues	24.0	23.2	
Operating profit	10 117	8 378	21%
– as a percentage of revenues	22.7	22.0	
Net financial items	-189	70	
Profit before tax	9 928	8 448	18%
– as a percentage of revenues	22.3	22.2	
Income tax expense	-2 125	-1 912	11%
– as a percentage of profit before tax	21.4	22.6	
Profit for the period	7 803	6 536	19%
Basic earnings per share, SEK	1.60	1.34	
Return on capital employed, %	30	29	
Return on equity, %	32	32	

^{*} Operating profit excluding amortization of intangibles related to acquisitions.





Profit bridge

July – September 2023 vs. 2022

		Volume, price,			Items affecting	Share-based	
MSEK	Q3 2023	mix and other	Currency	Acquisitions	comparability	LTI* programs	Q3 2022
Atlas Copco Group							
Revenues	44 485	3 831	1 140	1 440	-	-	38 074
Operating profit	10 117	1 441	50	150	0	98	8 378
	22.7%						22.0%

^{*}LTI= Long term incentive



Profit bridge – by business area

July – September 2023 vs. 2022

		Volume, price,			Items affecting	
MSEK	Q3 2023	mix and other	Currency	Acquisitions	comparability	Q3 2022
Compressor Technique						
Revenues	19 493	2 296	470	350		16 377
Operating profit	4 856	873	35	-15	0	3 963
	24.9%					24.2%
Vacuum Technique						
Revenues	10 802	-464	180	305		10 781
Operating profit	2 465	-94	65	10	0	2 484
	22.8%					23.0%
Industrial Technique						
Revenues	7 306	1 120	275	0		5 911
Operating profit	1 647	420	-35	-5	0	1 267
	22.5%					21.4%
Power Technique						
Revenues	7 142	925	225	785		5 207
Operating profit	1 429	276	10	160	0	983
	20.0%					18.9%



Balance sheet

MSEK	Sep. 30, 2023	Sep. 30, 2022	Dec. 31, 2022
Intangible assets	71 265	67 381	67 067
Rental equipment	4 228	2 702	2 689
Other property, plant and equipment	14 548	12 111	12 720
Right-of-use assets	5 814	4 423	4 752
Other non-current assets	5 095	4 462	4 861
Inventories	31 979	27 113	27 219
Receivables	47 354	40 636	40 849
Current financial assets	690	1 462	889
Cash and cash equivalents	12 906	9 883	11 254
Assets classified as held for sale	1	1	1
TOTAL ASSETS	193 880	170 174	172 301
Total equity	92 498	76 709	80 026
Interest-bearing liabilities	38 889	35 967	38 713
Non-interest-bearing liabilities	62 493	57 498	53 562
TOTAL EQUITY AND LIABILITIES	193 880	170 174	172 301



Cash flow

	July - Sep	tember	January - September	
MSEK	2023	2022	2023	2022
Operating cash surplus	11 926	9 937	33 716	26 727
of which depreciation added back	1 990	1 633	<i>5 649</i>	4 565
Net financial items	-202	123	-1 012	-81
Taxes paid	-2 272	-2 008	-7 090	-5 167
Pension funding	-83	-87	-332	-252
Change in working capital	-963	-665	-6 333	-6 045
Increase in rental equipment, net	-507	-204	-1 177	-561
Cash flows from operating activities	7 899	7 096	17 772	14 621
Investments of property, plant & eq., net	-967	-977	-2 884	-2 573
Other investments, net	-380	-332	-1 118	-1 003
Cash flow from investments	-1 347	-1 309	-4 002	-3 576
Adjustment, currency hedges of loans	29	-82	623	124
Operating cash flow	6 581	5 705	14 393	11 169
Company acquisitions/ divestments	-315	-8 513	-3 523	-9 696




Near-term outlook

Atlas Copco expects that the customers' activity level will weaken compared to the third quarter.



Atlas Copco

atlascopcogroup.com



Forward-looking statements

"Some statements in this report are forward-looking, and the actual outcome could be materially different. In addition to the factors explicitly discussed, other factors could have a material effect on the actual outcome. Such factors include, but are not limited to, general business conditions, fluctuations in exchange rates and interest rates, political developments, the impact of competing products and their pricing, product development, commercialization and technological difficulties, interruptions in supply, and major customer credit losses."

